

MTID

Mechanical duct thermostat

MTID is a series of high quality electro-mechanical thermostats for use in cooling, heating and ventilation systems.

- ✓ Wide setpoint range
- ✓ Adjustable or fixed hysteresis
- ✓ 2-step design available
- ✓ Breaking capacity I5 A at 230 V AC
- ✓ Protection class IP65

Function

The MTID electro-mechanical thermostats are constructed for duct mounting. The capillary tube is a liquid-filled copper bulb with a 200 mm protection spring area and a mounting bracket. The micro-switch is capable of breaking up to 15 A at 230 V AC.

It comes in a 1-step or 2-step model.

Features

Hysteresis

1-step models are available featuring either fixed or adjustable hysteresis.

2-step models have fixed hysteresis.

Step differential

In the 2-step thermostats, the step differential can be adjusted $2...5~\mathrm{K}.$

Setpoint adjustment

The thermostat is available with a setpoint adjustment knob on the outside or under the cover.



Technical data

Sensor element	Liquid-filled copper bulb with 200 mm protection spring and mounting bracket			
Contacts	Dust-tight microswitches with SPDT contacts (heat/cool)			
Switch capacity	15 (8) A, 24250 V AC			
Ambient temperature	-35+65°C			
Ambient humidity	1090 % RH (non-condensing)			
Insertion length	200 / Ø 21 mm			
Protection class	IP65			
Isolation class	1			
Weight	690 g			
Storage temperature	-40+70°C			
Storage humidity	up to 95% RH			

Material

Housing	Bayblend® base, ABS cover

Models

Article	Temperature range	Steps	Hysteresis	Step diff. max.	Max. bulb temp	Hidden setpoint
MTID30H	-30+30°C	1	1 K		60°C	X
MTID60S	060°C	1	220 K		75°C	-
MTID60-2	060°C	2	1 K	25 K	75°C	-
MTID60	060°C	1	1 K		75°C	-
MTID120HR	50120°C	1	Manual max. reset		140°C	Х

CE

Low Voltage Directive (LVD) standards: This product conforms to the requirements of the European Low Voltage Directive (LVD) 2014/35/EU through product standard EN 60335-1.

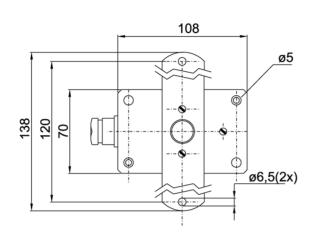
RoHS: This product conforms to the Directive 2011/65/EU of the European Parliament and of the Council through standard EN 50581:2012.

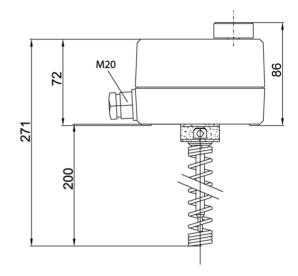
Accessories

Article	Description	
DR-25	Protection spring and mounting bracket (factory mounted, included upon delivery)	



Dimensions





Measurements in mm.

Wiring

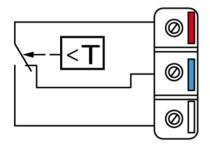
1-step models

Heating

Connect to the red and blue terminal. The contact will open when the temperature rises.

Cooling

Connect to the red and white terminal. The contact will open when the temperature drops.



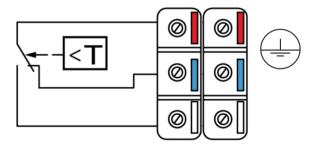
2-step models

Heating

Connect to the red and blue terminal. The contact will open when the temperature rises. The step 2 contact will open first followed by the step 1 contact.

Cooling

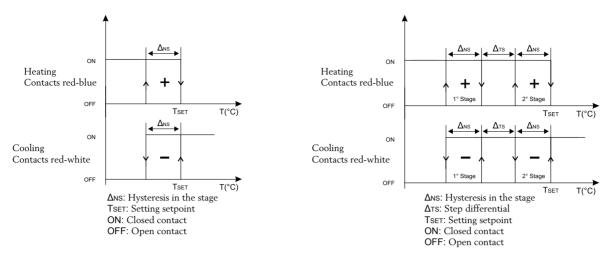
Connect to the red and white terminal. The contact will open when the temperature drops. The step 2 contact will open first when the temperature drops, followed by the step 1 contact.





Logic activation single-stage model

Logic activation two-stage model



Product documentation

Document	Description
MTID instruction	Instruction for installation of MTID

The product documentation can be downloaded from www.regincontrols.com

